# **BROEN-LAB**

# Installation, User and Service instruction For burning gas fittings 99G0141

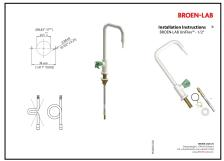





## **INSTALLATION**

For installation and mounting instructions please refer to document no.:

94G0132 for 1/2 inch connection



and 94G0133 for M30x1,5mm connection



### **BROEN UniFlex compression fittings:**

Please follow the guidelines and regulations in your country regarding the use of compression fittings. For installation of BROEN-LAB UniFlex compression fittings please read BROEN-LAB installation manual 94G0140



#### **BROEN-LAB** UniFlex hoses:

Please follow the guidelines and regulations in your country, if this do not exist BROEN-LAB recommend following guidelines for burning gas hoses.

- 1.) No joints are allowed on the hose between the supply and the fitting.
- 2.) The hose shall be accessible for inspection in full length.

The hose shall be installed / placed so there are no possibilities for cuts and mechanical or heat damage. BROEN-LAB Installations rules 99G0013 is also to be used.





# **BROEN-LAB**



# Installation, User and Service instruction For burning gas fittings 99G0141



## **USER/OPERATING INSTRUCTIONS**

#### Press/turn headwork and handle:

To open valves with press/turn handle, press down the yellow handle and turn it counter clock wise up to 90 degrees, See fig 1.

#### Needle flow headwork and handle:

To open valves with needle flow headwork, turn the handle counter clock wise up to 3x360 degrees, See fig 2.

#### Lift/turn valve and handle:

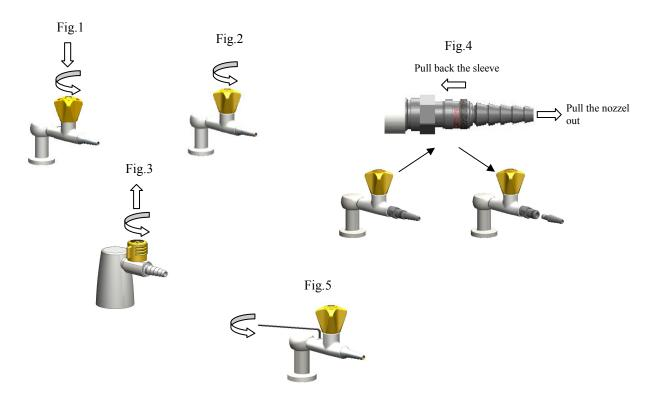
To open valves with lift/turn handle, pull up the yellow handle and turn it counter clock wise up to 90 degrees, See fig 3.

#### Quick coupling with detachable hose nozzle:

To detach the nozzle on valves with quick coupling first pull the sleeve on the coupling back, then pull the nozzle out, See fig 4.

## Shut off Ballofix ball valve on BROEN-LAB Premium fittings:

To close the build in ball valve on premium fittings, use hex 3mm Allen key and turn it 90 degrees, See fig. 5.



#### SERVICE AND MAINTENANCE

#### **Fittings:**

All pats in BROEN-LAB UniFlex burning gas fittings are fixed for security reasons and can therefore not be serviced. By failure on the fitting is replacement the only option.